

## **RJ45 CAT6 SHIELDED SURFACE-MOUNT COUPLER** (TOOL-LESS)

SKUS

C6-669S

### **FEATURES**

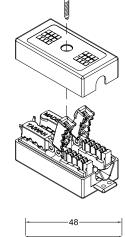
- Tool-Less silver RJ45 Cat6 Shielded Surface-Mount In-Line Coupler 48 x 24.7 x 25.8 mm
- Use to directly connect two shielded RJ45 Cat6 cables and mount on the exterior side of a wall/surface
- Use with 110 punch-down tool or IDC cap for tool-less terminations
- For use with 22-26 AWG shielded Cat6 cable, recommended for use with solid conductor cable
- Easy open and close snap cover for accessing keystones
- Includes a screw to close the assembly. Wall-Mounting hardware is not included

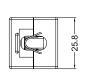


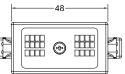
### **AVAILABLE COLOURS**

SIZE (W×D×H)

48 x 24.7 x 25.8 mm







# MATERIALS

BODY	ABS & Chromium Plated		
РСВ	FR-4 / UL-94V0		
IDC CAP	Fireproof PC		
IDC BODY	Fireproof ABS UL-94V0		
IDC PIN	Phosphor Bronze & Tinned		
IDC DESCRIPTION	For 22-26 AWG For 110 punch-down Tool Tool-less (when use IDC cap directly)		

#### SPECIFICATIONS

ULAPPROVED 3PTHIRD PARTYT	ESTED ROHSCOMPLIANT	INSULATION RESISTANCE	500M ohms (min.)
MEETS C6 EIA/TIA 568B STANDARD   CETLUS CERTIFIED		CONTACT RESISTANCE	20m ohms (max.)
IDC PUNCH DOWN CYCLE	Over 250 Cycles (min.)	CURRENT RATING	1.5 Amps
<b>OPERATION TEMPERATURE</b>	-40 — +70 Degrees Celsius	DC RESISTANCE	0.1 ohms (max.)
TOLERANCE	X ± 1   .X ± 0.2   .XX ± 0.15	WITHSTANDING VOLTAGE	1000 VAC RMS @ 60Hz/1min

© PC Cable World. All rights reserved.

PC Cable World product specifications are subject to change without notice, but are accurate at the time of printing. Please contact a sales representative for current specs. Please note that all physical specifications are nominal.

#### www.pccableworld.com